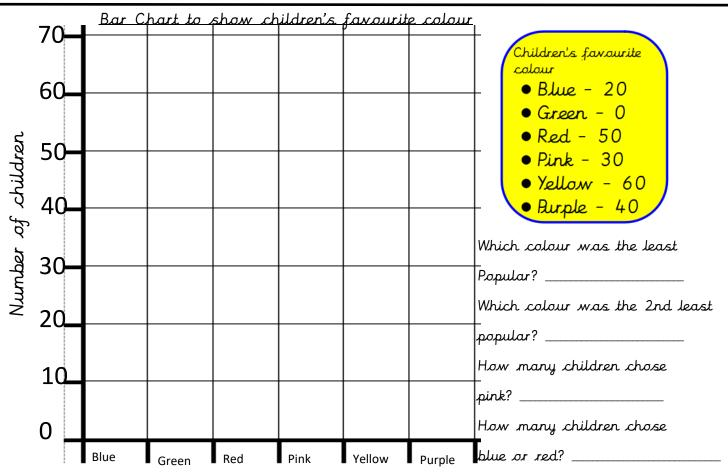
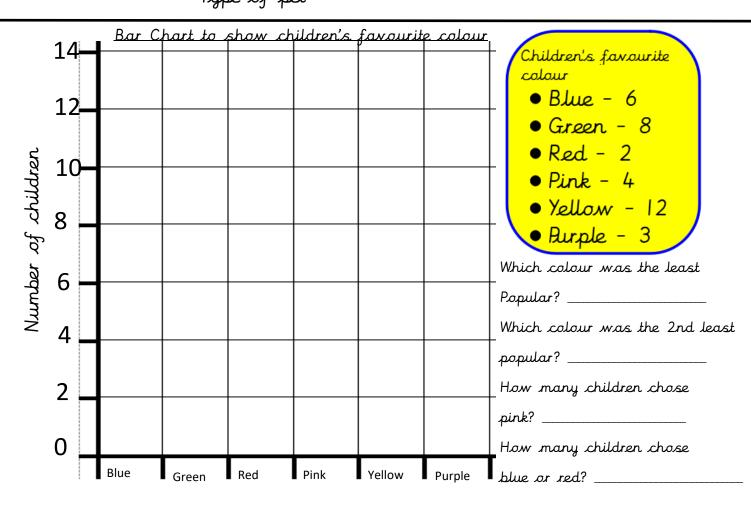
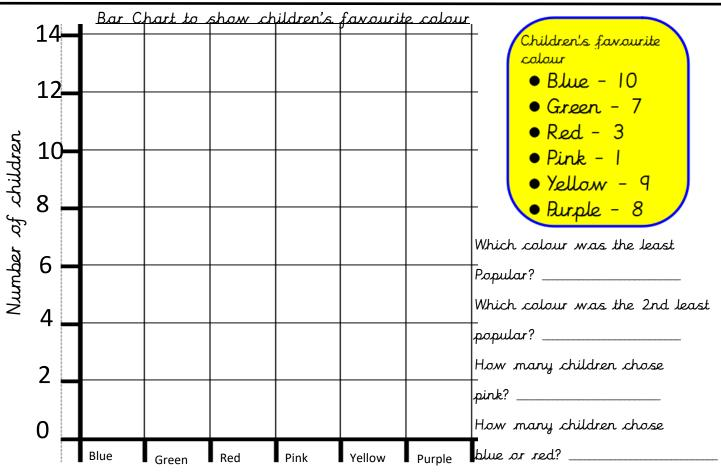
Children's favourite Use the data to create your own bar charts Bar Chart to show children's favourite pets Dog - 5 • Cat - 3 • Fish - I 6 Rabbit - 7 Hamster - 5 Number of children 5 Other - 4 Which pet was the most 4 Popular? \_\_\_\_\_ 3 Which pet was the 2nd most popular? \_\_\_\_\_ 2 How many children chose Rabbit? 1 How many children chose cat or fish? \_\_\_\_\_ 0 How many more children chose Rabbit Hamster Other Cat Dog than cat? \_\_\_\_\_ Type of pet

Mon 1st Maths - Draw bar charts Bronze





Mon 1st Maths - Draw bar charts Gold Children's favourite Use the data to create your own bar charts Bar Chart to show children's favourite pets • Dog - 35 35 • Cat - 30 • Fish - 10 30 Rabbit - 30 Number of children 25 Hamster - 5 Other - 25 20 Which pet was the most Popular? \_\_\_\_\_ 15 Which pet was the 2nd most popular? \_\_\_\_\_ 10 How many children chose Rabbit? 5 How many children chose cat or fish? \_\_\_\_\_ 0 How many more children chose Rabbit Hamster Other Cat Dog than cat? Type of pet



Name of colour