Welcome to Reception Meet the Teacher September 2023



Meet the Team ...



Miss Wingett
EYFS Leader & Reception 1
Class Teacher



Ms Hill Reception 2 Class Teacher



Mrs North

Reception 2 Class Teacher

Currently on maternity leave



Meet the Team ...



Mrs Jones
Reception Teaching Assistant



Miss Cantin
Reception Teaching Assistant



Mrs Rutter
Reception Teaching Assistant



Mrs Spicer Reception Teaching Assistant



Mrs Flanagan Reception Teaching Assistant



Contacting Staff ...

- ☐ All staff are available to contact via their school email address. We endeavour to reply to emails as soon as we can.
- □ rebecca.wingett@almondsburyprimary.co.uk
- □ <u>kate.north@almondsburyprimary.co.uk</u>
- □ carolyn.hill5@almondsburyprimary.co.uk
- ☐ If you need to speak with a staff member it is best to do so afterschool. However, if something urgently needs to be shared, for example something that may impact on your child's day at school, please speak to a member of the Reception team in the morning or contact the school office to pass on a message.

School Timings ...


- ☐ Gates to the playground open at 8:45am
- ☐ Start of school day 8:55am
- ☐ Lunchtime 12:15pm 1:15pm
- ☐ End of school day 3:30pm
- ☐ Please wait with your child until their teacher has collected them
- ☐ If your child is absent from school or going to be late, please contact the school office to inform them.

Almondsbury Primary School Vision ...





- ☐ Our school logo is a cross, as we are a Church School.
- ☐ This also links to the Almondsbury Interchange which can take you anywhere in the country, you just have to get on to this and away you go!

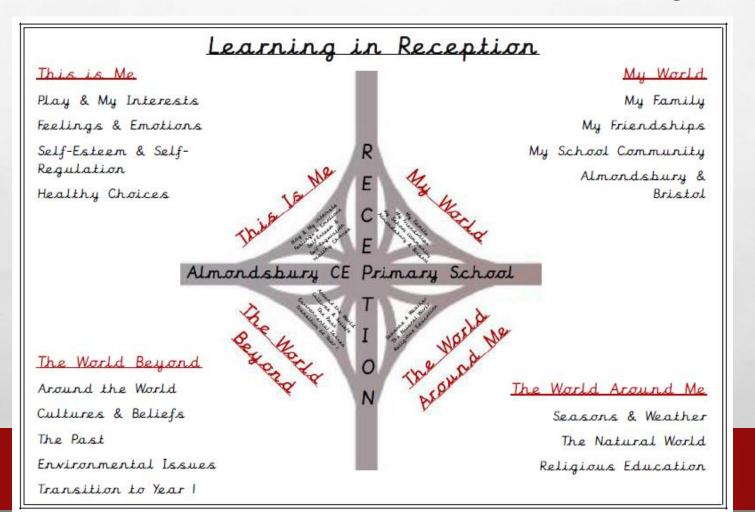


We believe that
everyone has the
potential to do their
very best and create
their own pathways
through life to take
them any where and do
anything they want to.

Learning in Reception ...

☐ At Almondsbury Primary School, learning in Reception is divided into 4 pathways...

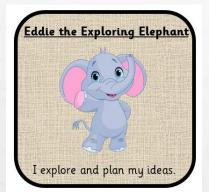
This is Me, My World, The World Around Me and The World Beyond.



Learning in Reception ...

- ☐ In Reception, the children learn through play.
- ☐ The delivery of the curriculum is devised around the <u>interests of the children</u>, with common themes and threads running through the year, to provide them with a wide range of experiences and learning opportunities.
- ☐ The learning that takes place in Reception, provides the children with the <u>basic</u> <u>foundations of learning</u> and <u>lifelong thirst for knowledge, understanding and the development of skills.</u>
- ☐ The children help to <u>devise and extend their own learning experiences</u> with the assistance of the adults around them.

Learning in Reception ...









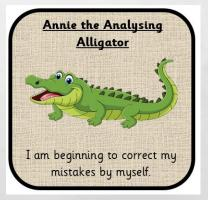












In Reception, the children are introduced to our 'Learning Animals' which promote positive attitudes and behaviours. These are also used in Year 1 and 2.

What to wear to School ...

- ☐ Monday, Tuesday and Friday Grey trousers or skirt/pinafore, white shirt or blouse, grey jumper or cardigan, grey/ red school tie, black shoes (not trainers).
- Wednesday Welly Wednesday Plain t-shirt, black/grey jogging bottoms or leggings, black/grey jumper, trainers. Wellies and puddle suits or waterproof jackets and trousers are to be kept in a bag on your child's peg to change into.
- ☐ Thursday PE Almondsbury School red PE top, black shorts or jogging bottoms, black jumper, trainers, earrings removed or covered with tape, long hair tied back.
- □ Please label **EVERYTHING** that your child wears and brings to school.
- ☐ If your child is attending <u>after school</u> <u>club</u>, please ensure they bring a change of clothes appropriate for playing sports in. Please also provide a healthy snack.

What to bring to School ...

- □ Please bring your **bookbag everyday**, containing the reading folder and books. Please check inside the bookbag regularly for communications from the school. Please ensure your child's library book is in their bookbag on a Friday so they can change it for a new one.
- ☐ Water bottle no squash or juice please.
- □ Don't forget **coats**, hats, gloves, scarves as it begins to get colder. We go out regardless of the weather!
- ☐ Please name **ALL** items brought to school.
- ☐ We are a **nut free school.** Please **NO NUTS** whatsoever.
- ☐ Please leave **ALL** toys at home.
- ☐ Children in Reception do not require a pencil case and stationery or a back pack.

Home – School Links in Reception ...

- □ Each child in Reception will have a turn at bringing home each of the following across the year ... **Cooking bag, Class book and Boris the Robot book**. All come with a set of instructions to follow to explain what to do. The cooking bag and class book come with a scrapbook for you to record what your child did at home.
- **Wow Moments** It is very important to celebrate achievements at home and in school. We will provide you with some **WOW slips** for you to record any special achievements or 'Wow Moments' for your child, which they can then share with their class. Examples may include trying something new, sleeping in their own bed all night, getting dressed by themselves, gaining a swimming badge etc. *We want to celebrate everything, no matter how small!*

Homework in Reception ...

- We will be changing reading books once a week on Fridays. A new Blending Bookmark will be stapled into the Reading Record each week, to match the new sounds taught at school. The 'Hard to Read and Spell Words' taught each week will be added to their coloured strip.
- □ To best support us in teaching your child to read, we ask that you read the decodable book and Blending Bookmark provided by the school **four times** across the week.
- □ Each child is given a 'Mathematics Folder' including number cards, a tens frame, part, part, whole model and numberline. These can be used at home to practise mathematical concepts taught at school. More information about this will be shared at our Maths Workshop in Term 2.
- Each child is given a 'Home Learning Pack', funded by the Parents Association. This includes a chunky triangular school pencil to practise drawing and writing at home, a pair of school scissors and a scissor skills booklet to practise cutting at home, a wipe-off pen and wipe off name, letter and number formation card. Also included are 2 cards to support with ensuring your child is holding their pencil and scissors correctly and using them effectively.

How can you help at home? ...

- □ Encourage your children to be as independent as possible. Show them how to put on their coat, zip it up, change their shoes, go to the toilet, wipe their bottoms and wash their hands, teach them to use cutlery correctly, open packaging in their lunchbox etc.
- ☐ Engage in what we are doing at school at home. Each week we will send you information of what we have been learning. Talk to your child about it and revisit some activities we have completed.
- ☐ Make sure your child gets enough sleep. They will be very tired in Reception, even if they have previously been at nursery or pre-school full-time. Being at school has different expectations and they are learning something new all the time!
- ☐ Encourage your child to get into a good routine of completing their reading. They will be expected to read at least 4 times a week throughout their time at Almondsbury and this must start in Reception.

Thank You

Please feel free to ask any questions